

model 1920HPSHC

Wall Mount Touchless High Polished Bottle Filler

FEATURES & BENEFITS

BOTTLE FILLER VALVE

Bottle filler incorporates a touchless sensor operated stainless steel solenoid valve controlled by a transformer for handsfree operation. A pressure regulator is used to adjust the bubbler flow according to incoming water pressures.

CONSTRUCTION

Unit is made of 14 gauge Type 304 high polished stainless steel with a satin finish that resists stains and corrosion, and has soft rounded corners. Unit features vandal-resistant bottom plate and dispensing nozzle.

LAMINAR FLOW

Adjustable, splash-free, 1 gpm (3.78 L) laminar water flow.

EFFICIENT & FLEXIBLE INSTALLATION

Unit is designed for retrofit or new construction applications. No drain required for mounting over existing drinking fountain.

DURABLE BUILD

Good for indoor or outdoor applications (in non-freezing areas). Made with 100% Stainless Steel for vandal resistance.

MOUNTING OPTIONS

Select from mounting plate and back panel models to complete installation. Unit can mount on various wall types.



SPECIFICATIONS

Model 1920HPSHO touchless wall mounted bottle filler shall include 100% lead-free waterways, high polished stainless-steel construction, touchless sensor operated stainless steel solenoid valve controlled by a transformer, 1 gpm (3.78 L) laminar flow. It can be used as a stand-alone station or mounted above the Haws 1001HPS and 1011HPS series drinking fountains.

APPLICATIONS

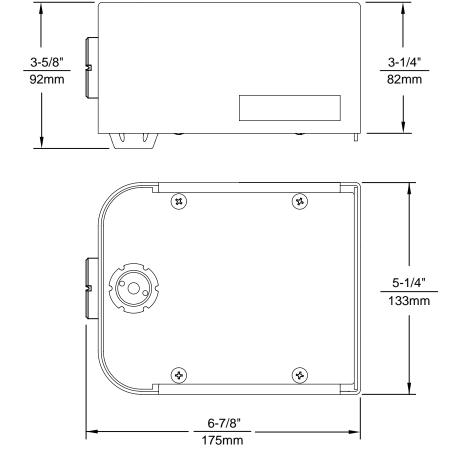
OPTIONS

- Mounting Plate: Model 6700R mounting plate is used with the 1920 series bottle fillers for single or dual fountain retrofit installations.
- Back Panel: Model BP15HPS, high polished stainless steel 15 inch back panel for Model 1920HPSHO.
- □ Back Panel: Model BP32HPS, high polished stainless steel 32" back panel for model 1920HPSHO bottle filler.
- Mounting Plate: Model 6700 universal mounting plate for most wall mounted fountains. Priced Separately.

For more information, visit www.hawsco.com or call (888) 640-4297.

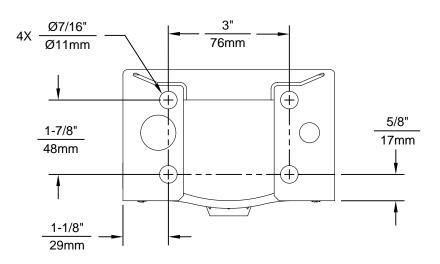
This type of wall mounted bottle filler may be placed in settings such as schools and other locations in and around office buildings with existing fountain installations where the temperature remains above freezing. Haws manufactures drinking fountains and electric water coolers to be lead-free by all known definitions including NSF/ANSI 61, Section 9, NSF/ANSI 372, California Proposition 65, and the Federal Safe Drinking Water Act. Product is compliant to California Health and Safety Code 116875 (AB 1953-2006).



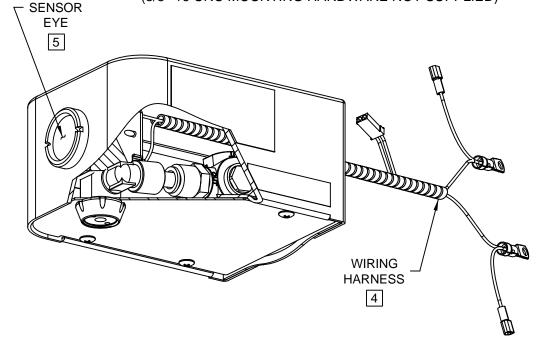


NOTES:

- 1. SEE SEPARATE INSTALLATION DRAWINGS FOR MOUNTING PLATES AND BACKPANELS
- 2. WHEN INSTALLING THIS UNIT, LOCAL, STATE OR FEDERAL CODES SHOULD BE ADHERED TO FOR INSTALLATION LOCATIONS, WASTE AND SUPPLY REQUIREMENTS OTHER THAN SHOWN.
- 3. REFER TO RKHO SERIES OPERATION AND MAINTENANCE INSTRUCTIONS FOR TRANSFORMER/SOLENOID CONNECTIONS AND SENSOR SETUP.
- 4 IF MOUNTING 1920HO SERIES, ALONE OR OVER A NON-HO FOUNTAIN, USE WIRING HARNESS THAT COMES ATTACHED TO HO SENSOR. IF USING 1920HO OVER HO FOUNTAIN, CHANGE OUT WITH JUMPER HARNESS PROVIDED.
- 5 REFER TO RKHO SERIES OPERATION & MAINTENANCE INSTRUCTIONS FOR SENSOR SETUP



1920HO SERIES MOUNTING HOLE LOCATIONS (3/8"-16 UNC MOUNTING HARDWARE NOT SUPPLIED)





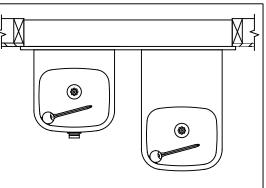
1455 KLEPPE LANE SPARKS, NEVADA 89431 (775) 359-4712 FAX (775) 359-7424 E-MAIL: HAWS@HAWSCO.COM WEBSITE: WWW.HAWSCO.COM

N NO. REVISED PER BY: 574 ECN: 5622 FV AWN: DATE: CHKD: FV 08/18/20 DP 980(VFD: DATE: CHKD: FV 108/18/20 DP

INSTALLATION ABOVE HAWS 1119 & H1119.8 SERIES

INSTALLATION ABOVE HAWS 1109 & H1109.8 SERIES

- * IF YOUR FOUNTAIN IS THIS STYLE USE THESE DIMENSIONS
- SEE SEPARATE INSTALLATION DRAWINGS FOR MOUNTING PLATES, BACKPANELS & DRIP TRAY
- WHEN INSTALLING THIS UNIT, LOCAL, STATE OR FEDERAL CODES SHOULD BE ADHERED TO FOR INSTALLATION LOCATIONS, WASTE & SUPPLY REQUIREMENTS OTHER THAN SHOWN.



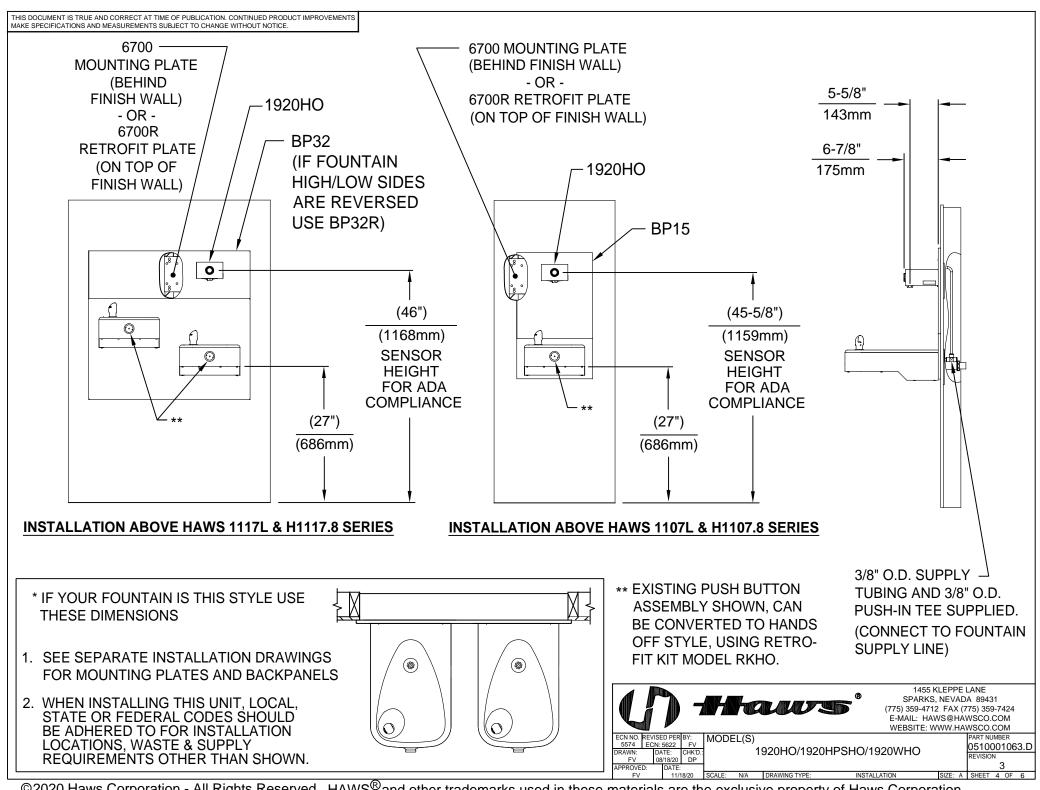
** EXISTING PUSH BUTTON ASSEMBLY SHOWN, CAN BE CONVERTED TO HANDS OFF STYLE, USING RETRO-FIT KIT MODEL RKHO. 3/8" O.D. SUPPLY —
TUBING AND 3/8" O.D.
PUSH-IN TEE SUPPLIED.
(CONNECT TO FOUNTAIN SUPPLY LINE)

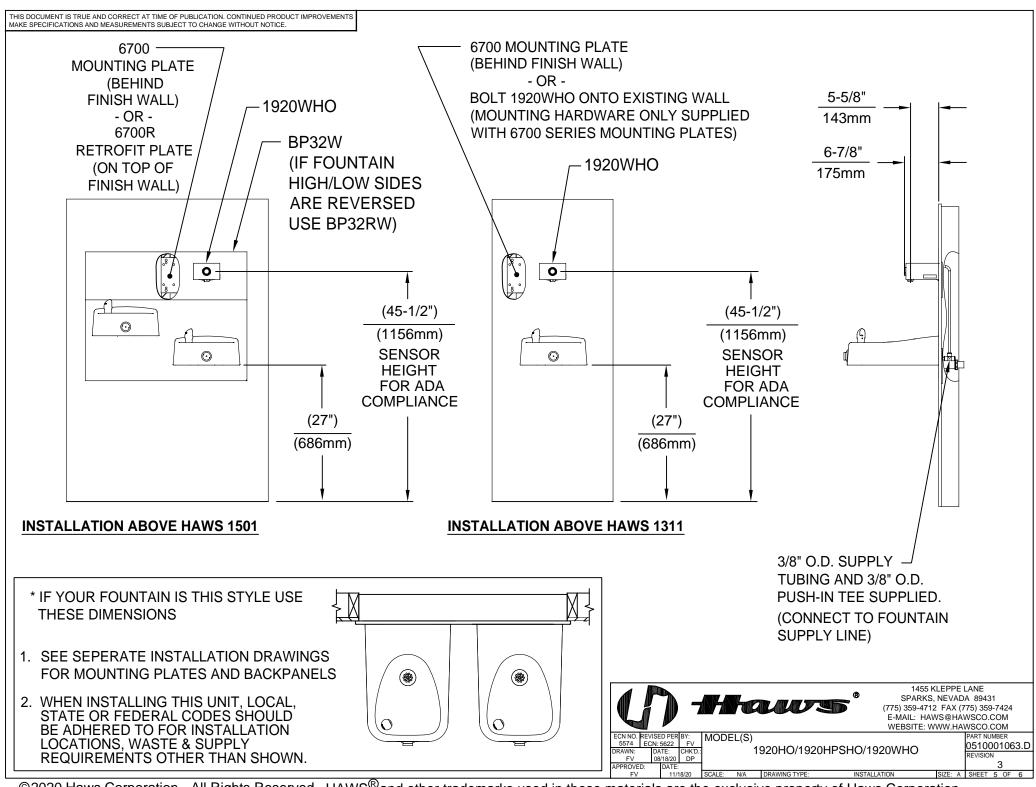


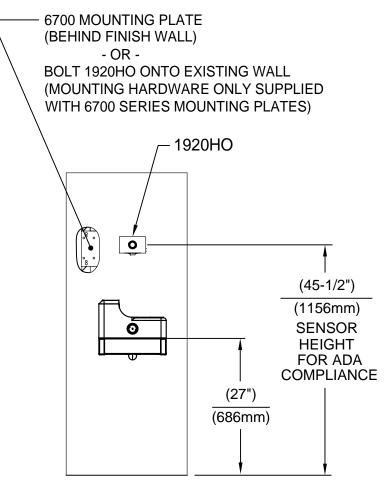
1455 KLEPPE LANE SPARKS, NEVADA 89431 (775) 359-4712 FAX (775) 359-7424 E-MAIL: HAWS@HAWSCO.COM WEBSITE: WWW.HAWSCO.COM

NO. REVISED PER BY: 574 EON: 5622 FV WODEL(S)
FV DATE: CHKD: FV 1920HO/1920HPSHO/1920WHO
FV 08/18/20 DP

PART NUMBER 0510001063.D REVISION





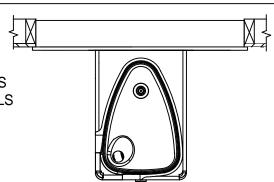


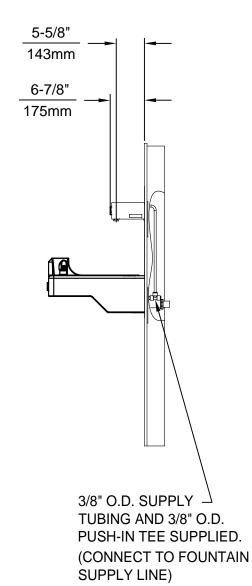
INSTALLATION ABOVE HAWS 1047

* IF YOUR FOUNTAIN IS THIS STYLE USE THESE DIMENSIONS

1. SEE SEPERATE INSTALLATION DRAWINGS FOR MOUNTING PLATES AND BACKPANELS

2. WHEN INSTALLING THIS UNIT, LOCAL, STATE OR FEDERAL CODES SHOULD BE ADHERED TO FOR INSTALLATION LOCATIONS, WASTE & SUPPLY REQUIREMENTS OTHER THAN SHOWN.







1455 KLEPPE LANE SPARKS, NEVADA 89431 (775) 359-4712 FAX (775) 359-7424 E-MAIL: HAWS@HAWSCO.COM WEBSITE: WWW.HAWSCO.COM

NNO. REVISED PER BY:
574 | ECN: 5622 | FV
WWN: | DATE: | CHKD:
FV | 08/18/20 | DP |

0510001063.D REVISION